


TECTUM Create! Custom Direct-Attach Wall Panels



Make a Lasting Impression!

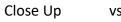
### **Pointillism with Tectum Create! Custom Ceiling & Wall Panels**



Up close, take in the unique, sustainable aspen fibers. Further away, the artwork comes to life

 Rich texture of Tectum panels enhances images with high contrast to provide a 3D like visual







**Backed Out** 



## **Custom Ordering Process**

Project Submittal Form		
Complete the following	and send to ASQuote@armstrongceilings.com.	
Contact Information	Name Company Name Phone	Contact E-mail Project Name Project Oly
Artwork Requirement Details*		
delivery via e-mail, FTP, Drupbox, or other file transfer method. For clos sensitive images, you may submit a hard copy proof of the arthroris. Contact ASDucteith amatinopoellings.com for more details	Digital photographs should be created in a raster based program such as Adobe <sup>®</sup> Photolators <sup>®</sup> .  I image must be 150 dpl at full print size  - Acceptable file lypes:  - Joint Photographic Experts Group — jpg  - Tagged Image File Format — 387  - Acceptable Color Mode RBG  - Annarong will not be half slake for aheark color walknoss from computer screen to complete.	Logos and illustrations should be created in a vector based program suc Aduber "Bustration".  Arthoris must be vector-based  Acceptable tile types:  Encapsulated PostScript – .eps  Scalable Vector Graphics – .svg  Acceptable Color Mode: CMYK
Image or Artwork Information	Project Segment  Protograph File/Graphic File  File Name	
Image Ownership Information**	Digital Transfer Link  Armstrong is committed to protecting and respecting property rights of others, therefore, we ask that you provide us with the following information:  Who is the owner of the copyright of the custom artwork/digital imagery submitted:  If the owner is not the Company, does the requesting Company have permission or license from the copyright owner to use/reproduce the custom artwork/digital imagery submitted?  "Armstrong lived industries, ice, seems the right to what a Dustri order, should ferrating down an image to be inappropriate, or if requesting Company down and two purposes."	
Application	Ceiling   Wall   All edges will be painted white (TWH, if another color is desired, please provide the name of the manufacturer and color name/code.	
Application Size <sup>†</sup>	Canvas size (total area the image will reside)ft xft	
Product Type	☐ Tectum Direct-Attach Panel S	ize <sup>††</sup>
Edge Painting <sup>†††</sup>	☐ Yes At algo, will be painted white (TRM, If another color is do:  **Monthalcuturer**  1. Application rice well directly influence the number of panels required.  11. No additional times qualitate at the time.  **HIT has district color required for eating parting.	sired, please provide the name of the manufacturer and color name/stode.  Color Code name
Next Steps	Following the completion of this form, the AWI team will build a quote of the Tectum Createl panels. Please allow 1-2 weeks for the Tectum Createl quoting process. If samples are desired at the time of the quote, select a 15" x 15" section of your image saved at 100% of the final size. DO NOT REDUCE the size of the image when sampling. This will then be made in the final 12" x 12" sample for approval. Please send the full-size image with the sample file. This viminimize issues when it comes time to make the full-size panels.	
Special Instructions		
	Adobe <sup>®</sup> Blustrator <sup>®</sup> , and Adobe <sup>®</sup> Photoshop <sup>®</sup> are either registered trademarks or trademarks of Adobe All other trademarks used herein are the property of AWI Licensing LLC and/or its affiliates © 2021 A	in the United States and/or other countries WH Licensing LLC



Customer submits request for printed panels

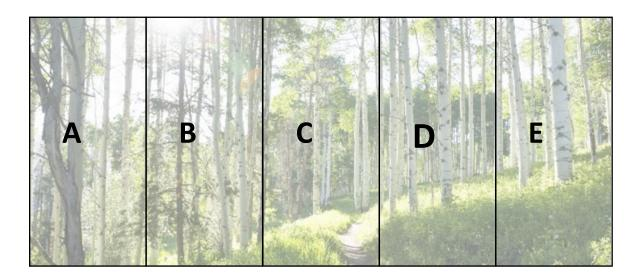


Back of panels get a label that indicates it's location in the plan layout



## **Custom Ordering Process**

Customer receives layout drawing with their image across multiple panels





- All orders and custom sample requests go through <a href="mailto:ASQuote@armstrongceilings.com">ASQuote@armstrongceilings.com</a>
- For budget info, contact: <u>ASBudgetCapability@armstrongeilings.com</u>


## **Touch Up Solution**



A set of colored Sharpie / permanent markers works best for touching up Tectum Create! Panels vs trying to match custom color paint for a multicolored printed image



A white paint marker also works well to touch up white panels






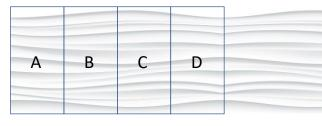


## **Coming Later this Summer...**

# Standard Patterns for TECTUM Create!

Set to launch August 2021 for 2' x 4' and 4' x 8' Direct-Attach Ceiling & Wall Panels





Continuous Pattern Repeat



#### What Should You Do Next

Break free of the usual Tectum application in education spaces!

Promote these tailored, sustainable, high-performance ceiling and wall panels that can add beauty to any space

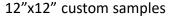
- Key target segments to add design elements with added acoustics: bar, restaurants, hospitality/retail
- No other competitors within cementitious wood fiber have this capability

#### Samples

- 12" x 12" samples of Tectum Create!
  - Use these samples to promote the custom imagery capability
  - Plan to have custom samples available to order by late August

Lead time for custom samples once artwork is approved with correct files: 1-2 weeks

Lead time for product once submittal samples are approved: 4 weeks









### Also Coming Later this Summer...

# TECTUM High NRC and Finale PB

Set to launch August 2021 for Direct-Attach Ceiling & Walls, Lay-In and Tegular Ceilings





